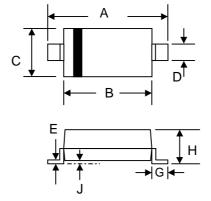


SURFACE MOUNT FAST SWITCHING DIODE

Features

- High Conductance
- Fast Switching Speed
- Surface Mount Package Ideally Suited for Automatic Insertion
- For General Purpose Switching Application
- Plastic Material UL Recognition Flammability Classification 94V-O



SOD-123				
Dim	Min	Max		
Α	3.6	3.9		
В	2.5	2.8		
С	1.4	1.8		
D	0.5	0.7		
E	_	0.2		
G	0.4	_		
Н	0.95	1.35		
J	_	0.12		
All Dimensions in mm				

Mechanical Data

Case: SOD-123, Molded Plastic

Terminals: Plated Leads Solderable per

MIL-STD-202, Method 208

Polarity: Cathode Band

• Weight: 0.01 grams (approx.)

Marking: A3

Lead Free: For RoHS / Lead Free Version,
 Add "-LF" Suffix to Part Number, See Page 4

Maximum Ratings @T_A=25°C unless otherwise specified

Characteristic		Symbol	1N4448W	Unit
Non-Repetitive Peak Reverse Voltage		VRM	100	V
Peak Repetitive Reverse Voltage Working Peak Reverse Voltage DC Blocking Voltage		VRRM VRWM VR	75	V
RMS Reverse Voltage		VR(RMS)	53	V
Forward Continuous Current (Note 1)		lғм	500	mA
Average Rectified Output Current (Note 1)		lo	250	mA
	= 1.0µs = 1.0s	IFSM	4.0 2.0	Α
Power Dissipation (Note 1)		Pd	500	mW
Typical Thermal Resistance, Junction to Ambient Air (Note 1)		R_{θ} JA	357	K/W
Operating and Storage Temperature Range		Тj, Tsтg	-65 to +150	°C

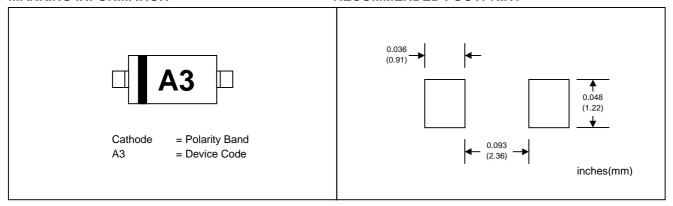
Electrical Characteristics @T_A=25°C unless otherwise specified

Characteristic		Symbol	1N4448W	Unit
Forward Voltage Drop	@ IF = 5mA @ IF = 10mA	VFM	0.72 1.0	V
Peak Reverse Leakage Current	@ VR = 20V @ VR = 75V	lгм	25 5.0	nΑ μΑ
Typical Junction Capacitance (VR = 0V DC, f = 1.0MHz)		Cj	4.0	pF
Reverse Recovery Time (Note 2)		trr	4.0	nS

Note: 1. Valid provided that terminals are kept at ambient temperature. 2. Measured with IF = IR = 10mA, IRR = 0.1 x IR, RL = 100Ω .

MARKING INFORMATION

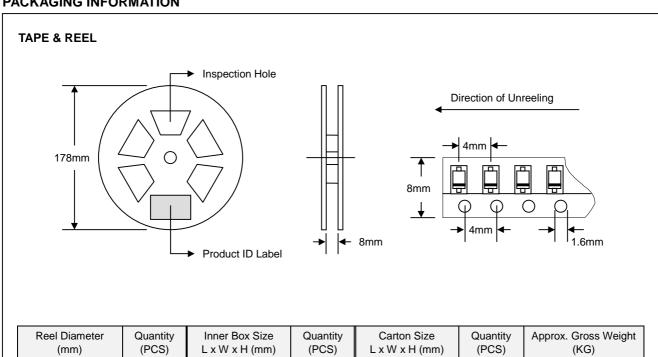
RECOMMENDED FOOTPRINT



PACKAGING INFORMATION

178

3,000



15,000

390 x 240 x 420

150,000

Note: 1. Anti-static plastic reel, white, water clear or blue color. Inspection hole might be varied in different alignment. 2. Components are packed in accordance with EIA standard 481-1 and 481-2.

187 x 187 x 65

10.0

ORDERING INFORMATION

Product No.	Package Type	Shipping Quantity
1N4448W-T1	SOD-123	3000/Tape & Reel

- 1. Shipping quantity given is for minimum packing quantity only. For minimum
- order quantity, please consult the Sales Department.

 To order RoHS / Lead Free version (with Lead Free finish), add "-LF" suffix to part number above. For example, 1N4448W-T1-LF. 2.

Won-Top Electronics Co., Ltd (WTE) has checked all information carefully and believes it to be correct and accurate. However, WTE cannot assume any responsibility for inaccuracies. Furthermore, this information does not give the purchaser of semiconductor devices any license under patent rights to manufacturer. WTE reserves the right to change any or all information herein without further notice.

WARNING: DO NOT USE IN LIFE SUPPORT EQUIPMENT. WTE power semiconductor products are not authorized for use as critical components in life support devices or systems without the express written approval.

Won-Top Electronics Co., Ltd.

No. 44 Yu Kang North 3rd Road, Chine Chen Dist., Kaohsiung, Taiwan

Phone: 886-7-822-5408 or 886-7-822-5410

Fax: 886-7-822-5417 Email: sales@wontop.com Internet: http://www.wontop.com

We power your everyday.